

# THE MOST COMFORTABLE RECLINER IN THE WORLD!




























	100				· ·				•	•	•	•
COLLECTION	PREMIER <sup>1,2,3</sup>	ULTRA <sup>1,2,3</sup>	ULTRA <sup>1,2,3</sup>	ULTRA <sup>1,2,3</sup>	RADIANCE <sup>1,2,3</sup>	RADIANCE <sup>1,2,3</sup>	RADIANCE <sup>1,2,3</sup>	RADIANCE <sup>1,2,3</sup>	TRANQUIL 21	TRANQUIL 21	TRANQUIL 21	METRO 21
MODEL	PLR-5900	PLR-4955S	PLR-4955M	PLR-4955L	PLR-3955PW	PLR-3955S	PLR-3955M	PLR-3955LT	PLR-935S	PLR-935M	PLR-935LT	PLR-925M
SIZE	Medium	Small	Medium	Large	Petite Wide	Small	Medium	Large/Tall	Small	Medium	Large/Tall	Medium
WEIGHT CAPACITY	400 lbs.	400 lbs.	400 lbs.	400 lbs.	400 lbs.	400 lbs.	400 lbs.	400 lbs.	400 lbs.	400 lbs.	400 lbs.	400 lbs.
POSITION"	True-Infinite with Tilt 5'5" - 6'1"	True-Infinite with Tilt 5'4" and below	True-Infinite with Tilt 5'5"-6'	True-Infinite with Tilt 6' and above	True-Infinite 5'4" and below	True-Infinite 5'4" and below	True-Infinite 5'5"-6'1"	True-Infinite 6'2" and above	True-Infinite 5'3" and below	True-Infinite 5'4"-5'9"	True-Infinite 5'10" and above	True-Infinite 5'3" and below
OVERALL WIDTH	39.5"	37″	39″	39″	41"	37"	39″	40"	33.75"	37.5"	38"	33"
CHAIR WEIGHT	232 lbs.	1 <i>5</i> 8 lbs.	158 lbs.	176 lbs.	161 lbs.	156 lbs.	1 <i>5</i> 8 lbs.	178 lbs.	137 lbs.	145 lbs.	155 lbs.	142 lbs.
CHAIR HEIGHT	43"	41"	43"	47"	40"	41"	43"	49"	40"	42"	47"	41"
SEATING TYPE	Pocketed Coiled Springs	Total Comfort	Total Comfort	Total Comfort	Total Comfort	Total Comfort	Total Comfort	Total Comfort	Total Comfort	Total Comfort	Total Comfort	Total Comfort
SEAT WIDTH	23"	20″	22.5"	23″	24"	20″	22.5"	23.5″	20"	22"	23.5"	21"
SEAT DEPTH	21"	18″	21″	22″	18"	18"	21″	22″	18.5"	20.5"	22.5"	21"
SEAT TO FLOOR HEIGHT	20.5"	18″	19.5″	21.5″	19.5"	18"	19.5″	21.5"	18"	19.5"	21.5"	19"
TOP OF BACK TO SEAT	26"	25″	28″	30″	23″	25"	28″	31″	25"	27"	30"	26.5"
DISTANCE FROM WALL	1 <i>7</i> "	15"	1 <i>5"</i>	21.5″	14"	15"	15"	21.5"	13"	16"	16"	14"
FULLY PADDED CHAISE	Yes	Yes	Yes	Yes	Yes	Yes	Yes	Yes	Yes	Yes	Yes	Yes
FOOTREST EXTENSION	Standard	Standard	Standard	Standard	Standard	Standard	Standard	Standard	Standard	Standard	Standard	Standard
HEAT	Standard	Standard	Standard	Standard	Standard	Standard	Standard	Standard	NA	NA	NA	NA
WARRANTY	7-Yr. Pro-rated	7-Yr. Pro-rated	7-Yr. Pro-rated	7-Yr. Pro-rated	7-Yr. Pro-rated	7-Yr. Pro-rated	7-Yr. Pro-rated	7-Yr. Pro-rated	7-Yr. Pro-rated	7-Yr. Pro-rated	7-Yr. Pro-rated	7-Yr. Pro-rated




















STANDARD FEATURES:



**HEADREST** 

**POWER** 

LUMBAR

USB REMOTE

Li LITHIUM

**BATTERY** 

**BACKUP** 

**FOOTREST EXTENSION** 





RELAXED









<sup>1.</sup> Pride® FDA Class II Medical Devices are designed to aid individuals with mobility impairments.

<sup>2.</sup> The wireless charger is only compatible with smart phones that have wireless charging capabilities. Additionally, no other smart devices, (i.e. smart watches) should be used with the wireless charger.

<sup>3.</sup> Unit has three different heating pads in the shoulders, lumbar and seat.

<sup>4.</sup> Available for the PLR-4955M and PLR-4955L only.

<sup>\*</sup>Not all units achieve all positions. Please refer to specific product. \*\*Height ranges should be used as a guide only due to varying factors of each individual user.



### Genesis Collection<sup>1</sup>







## Evolution Collection<sup>1</sup>







110	
Ua	

	MODEL LC-150S <sup>1</sup>		LC-150M1	LC-150M <sup>1</sup> LC-435S <sup>1</sup>		LC-435L <sup>1</sup>	LC-435XL <sup>1</sup>	LC-435XXL <sup>1</sup>
	Position Traditional 3-Position		Traditional 3-Position	Enhanced 3-Position	Enhanced 3-Position	Enhanced 3-Position	Traditional 3-Position	Traditional 3-Position
	Size	Small	Medium	Medium Small		Medium Large		Very Heavy-Duty
Suggested	l Height Range <sup>3</sup>	5'3" & Below	5'4" - 5'9"	5'3" & Below	5'4" - 5'9" 5'9" - 6'		5'8" - 6'1"	5'8" - 6'1"
W	leight Capacity	325 lbs.	325 lbs.	400 lbs.	400 lbs.	400 lbs.	500 lbs.	600 lbs.
Seat t	to Floor Height	18"	20"	18"	20"	22"	20"	20"
	Seat Depth	18"	20"	18"	20"	22"	22"	22"
	Seat Width	20"	22"	20"	22"	24"	26"	30"
Тор	o of Back to Seat	24"	26"	24"	26"	28"	29"	29"
	Back Style Split Back		Split Back	Split Back	Split Back	Split Back Split Back		Split Back
Fully I	Padded Chaise	Yes	Yes	Yes	Yes	Yes	Split Ottoman	Split Ottoman
	Seating Type	Sinuous Spring	Sinuous Spring	Coil Pocketed Spring	Coil Pocketed Spring	Coil Pocketed Spring	Total Comfort <sup>2</sup>	Total Comfort <sup>2</sup>
Dis	stance from Wall	17"	18.5"	16"	16.5"	19"	19"	19"
	Overall Width	32"	33"	38.5"	40.5"	42"	39.5"	43"
	Chair Weight	111 lbs.	116 lbs.	136 lbs.	141 lbs.	146 lbs.	187 lbs.	196 lbs.
Foo	otrest Extension	N/A	N/A	Standard	Standard	Standard	N/A	N/A
Additional Features		No	No	No	No	No	Lithium Battery Backup	Lithium Battery Backup
	Warranty	2-Yr. Limited	2-Yr. Limited	7-Yr. Pro-rated	7-Yr. Pro-rated	7-Yr. Pro-rated	7-Yr. Pro-rated	7-Yr. Pro-rated
DE		Sop	hie <b>95</b>		Cosi os			
CTION GUI	Standard	LATTE SAPPHIRE	SHALE CABERNET		MOCHA GRAVEL			
FABRIC SELECTION GUIDE		Lexis	Vinyl® 👊		Sta-Kleen Vinyl®			
	Optional	CHESTNUT			CHESTNUT			

- Recommended HCPCS: E0627—Seat lift mechanism, electric, any type. DME providers are responsible for determining the
  appropriate billing codes when submitting for insurance reimbursement. HCPCS codes provided should not be considered
  as legal advice and do not guarantee reimbursement. Payer coding, coverage and bundling guidelines may apply.
- \* Made of foreign and domestic components

#### PARTNER TRADEMARKS





ICON KEY

= Indicates shortest available lead times

NOTE: Measurements may vary +/- 1". Specifications subject to change without prior notice. The information contained herein is correct at the time of publication; we reserve the right to alter specifications without prior notice.

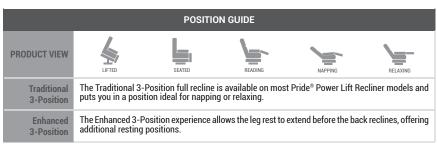
#### FOOTNOTES:

- 1. Pride® FDA Class II Medical Devices are designed to aid individuals with mobility impairments.
- $2. \ Unique \ spring \ design \ and \ a \ one-piece \ soft \ foam \ seat \ for \ outstanding \ relaxation.$
- 3. Height ranges should be used only as a guide due to varying factors of each individual user.

Like all furniture, Pride® Power Lift Recliners are individually built and there may be differences in actual measurements due to variations in fabric, upholstery, and filling, in addition to the method of measurement.

#### ADDITIONAL NOTES:

- All chairs feature premium Furniture-Grade Laminate/Hardwood frames.
- · All chairs have a Lifetime Warranty on lift mechanism, shell and recline mechanism (except LC-435XXL).
- All chairs have integrated emergency battery backup (batteries not included). • All chairs can have fiber fill added or removed for custom comfort adjustment.
- All chairs are shipped in an impact-resistant, reinforced, corrugated box.



The lifted, seated and reading positions are achievable on all Pride® Power Lift Recliners.

