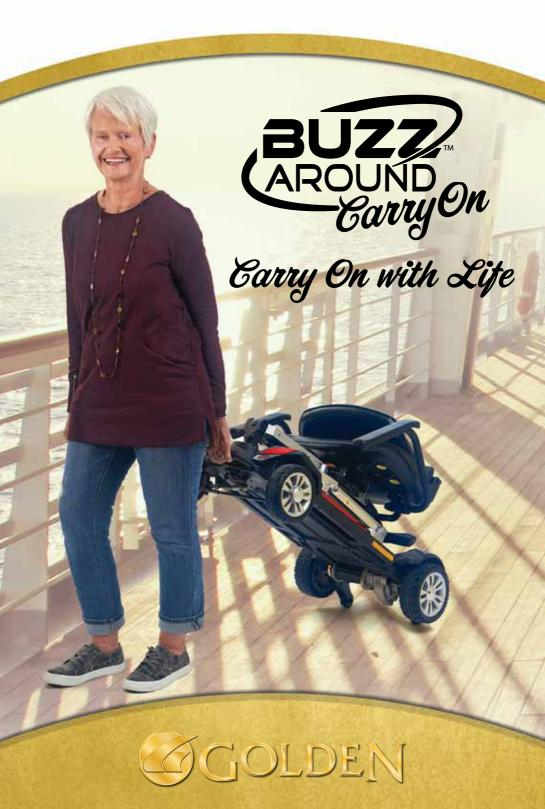


Golden Scooters & Power Wheelchairs

SUPERIOR DESIGNS | FIRST CLASS LUXURY







Full-size comfort comes with the convenience of true portability on the Buzzaround LX, along with standard features that include a stylish captain's seat, an infinitely adjustable tiller at your fingertips, and a USB charging port right under the dashboard. With a 375 lb. weight capacity, comfort suspension springs, and up to 18 mile range on two U1 batteries, the Buzzaround LX offers ample foot room to take you where you want to go in comfort and style!



BEST IN CLASS RANGE!

BEST IN CLASS WEIGHT CAPACITY!

WARRANTIES:

FRAME: Lifetime Warranty
DRIVE TRAIN: 2 Year Warranty
ELECTRONICS: 2 Year Warranty
BATTERIES: 1 Year Warranty



BUZZAROUND LX FEATURES:

- Stylish Captain's Seat
- 375 lb. Weight Capacity
- Infinitely Adjustable Tiller with EZ Reach Adjustment Lever
- Up to 18 Mile Range with two U1 Batteries
- Ample Foot Room
- USB Charging Port
- Comfort Spring Suspension for a Smoother Ride
- Red & Blue Color Shrouds Standard



GB119



FULL-SIZE PORTABLE

The all new Golden BuzzAround Extreme Scooter features the portability and easy disassembly of a lightweight scooter with the amazing benefits of a full size scooter. Both the three and four-wheel BuzzAround Extreme Scooters come standard with 2-U1 batteries - industry leading and the largest battery in this category - for maximum operating range up to 18 miles. The Extreme also features a brand new ultrabright LED headlight and taillight, and comfort suspension springs for the smoothest ride.

Go the extra mile on a BuzzAround Extreme Scooter!

BUZZAROUND EX FEATURES:

- 350 lb. weight capacity
- 4" ground clearance
- Full size & portable, yet easy to disassemble
- Larger 90 amp controller
- Larger 420 watt motor
- Larger 9" tires
- 2-U1 batteries for maximum range
- Ultrabright LED headlight and taillight
- Comfort suspension springs
- Operating range up to 18 miles per charge

Optional color shrouds available. *Upcharge applies.



SCAN FOR VIDEO



BEST IN CLASS RANGE!





WARRANTIES:

FRAME: Lifetime Warranty DRIVE TRAIN: 2 Year Warranty ELECTRONICS: 2 Year Warranty BATTERIES: 1 Year Warranty





OPTIONAL BATTERY DOCKING STATION

The Battery Docking Station for models GB118, GB148, GB119 and GB149 is portable. It connects and charges the U1 batteries. Perfect for charging batteries off the scooter, especially when visiting family or friends, or at a vacation destination. Enjoy being on the go!





OPTIONAL BUMPER CONVERSION KIT

Can be ordered as a KIT or pre-installed on models GB118, GB148, GB119 & GB149.







Optional color shrouds available.
*Upcharge applies.



SCAN FOR VIDEO



Optional color shrouds available.
*Upcharge applies.





GB117D

BUZZAROUND XL FEATURES:

- 300 lb. weight capacity
- Ultra Bright LED headlight standard
- Charging port below the control panel
- 3 inch ground clearance
- Red and Blue Shroud panels included free
- Disassembles quickly and easily for transport

WARRANTIES:

FRAME: Lifetime Warranty DRIVE TRAIN: 2 Year Warranty ELECTRONICS: 2 Year Warranty BATTERIES: 1 Year Warranty





BUZZAROUND XLHD FEATURES:

- Increased weight capacities up to 325 lbs.
- Ultra Bright LED headlight standard
- Charging port below the control panel
- 3 inch ground clearance
- Red & Blue Shroud panels included free
- Disassembles quickly and easily for transport
- 22Amp batteries standard
- Operating range up to 14 miles per charge

WARRANTIES:

FRAME: Lifetime Warranty DRIVE TRAIN: 2 Year Warranty ELECTRONICS: 2 Year Warranty BATTERIES: 1 Year Warranty







Optional color shrouds available.
*Upcharge applies.



BUZZAROUND XLSHD FEATURES:

- Increased weight capacity up to 325 lbs.
- Ultra Bright LED headlight standard
- Charging port below the control panel
- 3 inch ground clearance
- Red and Blue Shroud panels included free
- Disassembles quickly and easily for transport
- 22 Amp batteries standard
- Operating range up to 14 miles per charge
- NEW Comfort Spring Suspension for a smoother ride

WARRANTIES:

FRAME: Lifetime Warranty
DRIVE TRAIN: 2 Year Warranty
ELECTRONICS: 2 Year Warranty
BATTERIES: 1 Year Warranty





The patented* Buzzaround CarryOn foldable scooter is small in stature and big on fun! This super portable, sporty new scooter will take you where you want to go in comfort and style! It features an infinitely adjustable tiller, full front and rear light package, lithium-ion battery (travel battery sold separately**), and 300 lb. weight capacity. The heaviest piece is 47.5 lbs. (without seat and batteries) and the height when folded is only 12". It disassembles easily into two pieces and is designed to store in the smallest compartments. Pack your dreams and go anywhere with the CarryOn!

ALL-NEW Sporty Foldable Scooter! Airline Friendly!** USB Port Standard!



BUZZAROUND CARRYON FEATURES:

- Designed for minimal storage space
- 4-point carry handles for easy transport
- 12" height when folded (without seat)
- 4" ground clearance
- 300 lb. weight capacity
- Flip up armrests
- Infinitely adjustable tiller
- USB port & water bottle holder on tiller
- Disassembles easily
- Long range coverage up to 18 miles
- Easy access 15 AH lithium-ion battery standard
- Optional airline friendly 6.5 AH lithium-ion battery removable for carry on (Available Late Summer 2020)



** Optional 6.5 AH lithium-ion battery comes with a stylish bag and can be removed and taken as a carry on while traveling by air, sea or train.



SCAN FOR VIDEO



WARRANTIES:

FRAME: Lifetime Warranty **DRIVE TRAIN:** 2 Year Warranty **ELECTRONICS:** 2 Year Warranty

BATTERIES: 1 Year Warranty

Optional color shrouds available.
*Upcharge applies.





BUZZAROUND LT FEATURES:

- 300 lb. weight capacity
- Increased foot room
- Color through chip resistant plastic (red only)
- Charger port in the tiller
- Quickly disassembles into five, lightweight pieces for easy transport
- Comes standard in matte red
- Pink, yellow, silver and camouflage color shrouds available
- Accepts new interchangeable color shrouds



LiteRider

LARGE PORTABLE

The unique tubular design of the LiteRider scooters gets you wherever you need to go in a style all their own. The only scooters to come with two cargo baskets standard, the LiteRiders are easy to disassemble, and maneuver smoothly indoors and out.





GL111 & GL141 FEATURES:

- 300 lb. weight capacity
- Wraparound Delta Tiller standard
- Easy to read control panel with backlit battery gauge
- Two storage baskets standard
- Comfortable 17"x16" stadium style seat standard
- Adjustable armrests

- Optional 20" x 18" stadium style seat
- 2-22 AH Batteries; increased operating range up to 12 miles
- Completely wireless disassembly
- 9" front and rear tires
- New Ultrabright LED adjustable headlight and rugged plastic basket standard!

COMPANION

FULL-SIZE LUXURY

ALL NEW Rugged Steel Frame with Weight Capacity up to 400 lbs.!

The Golden Companion scooters are your ticket to ride first class every day! Allow the luxurious, full-size Companions to enhance your life and take you to the places you've always had trouble getting to. Shop in the mall, attend sporting events and enjoy the great outdoors with the unmatched comfort of your favorite new Companion! All Companion models feature:



400 lbs.

Companion GC340 shown with optional power lift seat.

WARRANTIES:

FRAME: Lifetime Warranty
DRIVE TRAIN: 2 Year Warranty
ELECTRONICS: 2 Year Warranty
BATTERIES: 1 Year Warranty

SCAN FOR VIDEO

COMPANIONS FEATURE:

- All new design for easy disassembly
- Wraparound Delta Tiller standard
- Adjustable LED headlight
- EZ Reach tiller adjustment lever
- Auto lock tiller
- Easy to read control panel
- Easy access charging port
- Black, non-marking, low profile tires on sturdy steel rims

- LED battery gauge
- Comfortable, fully adjustable padded armrests
- Under floor mat troubleshooting guide
- Removable shopping basket with handle
- Four mobility transportation tie downs







GA541 (Freight Supplement applies.)

When you want rugged, heavy duty scooters to tackle the challenging terrain of the great outdoors, look no further than the Golden Avenger[™] and Patriot[™]. Both feature oversized tires with sporty mag wheels, a full-size captain's seat for all day riding comfort, and an impressive operating range of up to 18 miles.

AVENGER FEATURES:

- 500 lb. weight capacity
- Adjustable tiller for riding comfort
- Deluxe, reclining high back captain's seat
- Large, 13" front and rear tires
- · Adjustable front headlight and four-way flashers
- Large front cargo basket standard
- Operating range up to 18 miles per charge

WARRANTIES:

FRAME: 5 Year Warranty **DRIVE TRAIN:** 2 Year Warranty **ELECTRONICS:** 2 Year Warranty **BATTERIES:** 1 Year Warranty

Patriot

PATRIOT FFATURES:

Golden

• Full front and rear lighting package with tail lights, headlights and flashers

· Four-wheel independent suspension for smoothly traversing outdoor terrain • Rugged rubber mat and anti-

Convenient water bottle holders for two cold beverage bottles

 Full control panel featuring safety horn, flashers, lights, turn signals, speed knob and backlit battery gauge

• Black, pneumatic tires with brushed alloy wheels

13-Inch Pneumatic Tire and Rims



WARRANTIES:

FRAME: 5 Year Warranty **DRIVE TRAIN:** 2 Year Warranty **ELECTRONICS:** 2 Year Warranty

BATTERIES: 1 Year Warranty



THE NEW PORTABLE LITERIDER ENVY'S DESIGN MAKES OUR POWER WHEELCHAIRS THE EASIEST TO TRANSPORT!

LITERIDER ENVY FEATURES:

- Lightweight & Convenient
- Disassembles into 4 pieces
- 22 Amp Hour battery for all-day range
- Off board battery charging for on the go

WARRANTIES:

FRAME: 5 Year Warranty

DRIVE TRAIN: 13 Month Warranty

ELECTRONICS: 13 Month Warranty

BATTERIES: 12 Month Warranty





LiteRider

Available in 6 Vibrant Colors with a Larger Foot Plate and New Shroud Design!


Golden's RETAIL CASH POWER WHEELCHAIR features:

- 300 lb. weight capacity
- Operating range up to 15.5 miles
- Turning radius: 28.5"
- NEW premium 17" Seat Option

SOLAR FLARE ORANGE

Shown with NEW high back premium seat option

GP162



ENVY GREEN



CHERRY REL



PARADISE BLUE



SUNBURST YELLOUI



SATIN SILVER



Experience Constant Contact



Inclines and thresholds are no match for the Golden Compass Sport's true center wheel drive design with our patented springless articulating chassis!

This unique suspension system keeps all six wheels on the ground simultaneously, eliminating the rocking sensation when traversing inclines, giving both Compass™ models unparalleled curb and threshold climbing ability. No other power base can match the constant wheel to ground contact of a Compass!



COMPASS SPORT FEATURES:

- NEW All Black Seat
- NEW aluminum wheels provide increased durability
- Medicare Code: K0823
- 300 lb. Weight Capacity
- Turning Radius: 19.5"
- Batteries 2-U1
- Single Post Seat Mount
- 40 Amp Controller Standard

WARRANTIES:

FRAME: Lifetime Warranty
DRIVE TRAIN: 13 Month Warranty
ELECTRONICS: 13 Month Warranty
BATTERIES: 12 Month Warranty

THE COMPASS HD HAS THE MOST STABLE BASE IN ITS CLASS!

Compass[™] models provide superior forward stability making them the safest power wheelchairs to mount or dismount. The Compass line has fewer moving parts than a power base with springs for the best forward stability and no tipping!



COMPASS HD FEATURES:

- NEW All Black Seat
- Medicare Code: K0825
- 450 lb. Weight Capacity
- Turning Radius: 20"
- Batteries 2-NF22
- Four Post Seat Mount with Slide Seat Bracket
- 75 Amp Controller Standard




You can't stand like this on any other power wheelchair base.

WARRANTIES:

FRAME: 5 Year Warranty **DRIVE TRAIN:** 13 Month Warranty **ELECTRONICS:** 13 Month Warranty

BATTERIES: 12 Month Warranty







ALANTÉ SPORT FEATURES:

- Low center of gravity
- Excellent maneuverability
- 28" turning radius
- 300 lb weight capacity
- Upgraded user friendly motor connections
- Auto shut-off charger system
- Electromagnetic braking system
- Padded flip up arms standard
- 9" driving wheels
- Larger 6" rear caster wheels

WARRANTIES:

FRAME: 5 Year Warranty

DRIVE TRAIN: 13 Month Warranty **ELECTRONICS:** 13 Month Warranty

BATTERIES: 12 Month Warranty

Ride in Style

Secure Your Personal Items with Scooter and Power Wheelchair Accessories by Golden!



Travel Case

Optional BuzzAround Shroud Cover Colors: Pink, Silver, Yellow & Camouflage (Red & Blue come standard on most models. GB107 standard in red only.)





Cane Holder



Scooter Cover



Quad Cane Holder



Rear View Mirror



Crutch Holder



Rear Basket



Oxygen Tank Holder



Power Elevating Seat*



Walker Holder



Safety Flag (Included with most models.)



Cup Holder

PACK BUNDLE



Pack'n'Go Armbag



Cell Phone Holder

| SPEC | SPECIFICATIONS* Item / Description | * 416497 | Width | Pront Tire | Rear Tire | Center Tire | s ₁₀₁ se ₂ | Weight Capacity (Ibs.) | Maximin (Adm) beed (mph) | Clearance Cround Cround | Popularion (selinites) | eninaut suibes | Batteries (2) | , ioN | W 19616 Septient Half Meight 1/40ie | AleHale N | 1/16/19 A 1692 1/16/19 A 1/W | Heaviest Piece | 14619W osed | |
|------------------|--|------------------|------------------|-------------|------------|-------------|----------------------------------|---------------------------|--------------------------|-------------------------------|------------------------|-------------------|---------------|-------------|--|-------------|---------------------------------|-------------------|-------------|-------------------------------|
| GB107 | Buzz LT (3-wheel) | 40.5" | 21.5" | 8″ | 8″ | N/A | N/A | 300 | 4 | 3″ | 8 | 37" | 12 AH | 6 | 33 | 25 | 20 | 33 | * A/N | All weight |
| GB117D | Buzz XL (3-wheel) | 42.5" | 21.5" | 8 | .8 | N/A | N/A | 300 | 4 | 3″ | 8 | 37" | 12 AH | 102 | 35 | 25 | 23 | 35 | N/A | shown in Ibs. All products |
| GB117S | Buzz XLS (3-wheel) | 42.5" | 21.5" | <u>*</u> & | <u>*</u> & | A/N | A/N | 300 | 4 | 3″ | _∞ | 37" | 12 AH | 105 | 35 | 28 | 23 | 35 | N/A fe | feature |
| GB117H | Buzz XLHD (3-wheel) | 42.5" | 21.5" | 8″ | 8″ | N/A | N/A | 325 | 4 | 3″ | 14 | 37" | 22 AH | 112 | 35 | 25 | 23 | 35 | N/A | Freewheel |
| GB117Z | Buzz XLSHD (3-wheel) | 42.5" | 21.5" | 8 | .8 | N/A | N/A | 325 | 4 | 3″ | 14 | 37" | 22 AH | 115 | 35 | 28 | 23 | 35 | N/A E | Mode, Electronic |
| GB147D | Buzz XL (4-wheel) | 41.5" | 21.5" | 8″ | 8″ | N/A | N/A | 300 | 4 | 3″ | 8 | 47" | 12 AH | 110 | 43 | 25 | 23 | 43 | N/A S | Speed Control |
| GB147S | Buzz XLS (4-wheel) | 41.5" | 21.5" | 8″ | 8 | N/A | N/A | 300 | 4 | 3″ | ∞ | 47" | 12 AH | 113 | 43 | 28 | 23 | 43 | N/A | and Ott-Board Charger |
| GB147H | Buzz XLHD (4-wheel) | 41.5" | 21.5" | 8″ | .8 | N/A | N/A | 325 | 4 | 3″ | 14 | 47" | 22 AH | 120 | 43 | 25 | 23 | 43 | N/A | ; ; |
| GB147Z | Buzz XLSHD (4-wheel) | 41.5" | 21.5" | 8″ | 8″ | N/A | N/A | 325 | 4 | 3″ | 14 | 47" | 22 AH | 123 | 43 | 28 | 23 | 43 | N/A | OTE. |
| GB118 | Buzz EX (3-wheel) | 45" | 22" | 6 | .,6 | N/A | N/A | 350 | 5 | 4" | 18 | 40.5" | U1 | 154 | 46 | 36 | 23 | 46 | N/A | NOTE: Literature is |
| GB148 | Buzz EX (4-wheel) | 44" | 22" | 6", | .,6 | N/A | N/A | 350 | 5 | 4" | 18 | 26" | U1 | 161 | 53 | 36 | 23 | 53 | N/A | current at time |
| GB119 | Buzz LX (3-wheel) | 45" | 22" | 6,,, | 6,, | N/A | N/A | 375 | 5 | 4" | 18 | 40.5" | U1 | 168 | 50 | 36 | 32 | 20 | N/A | ot printing. Golden |
| GB149 | Buzz LX (4-wheel) | 44" | 22" | 6 | .,6 | N/A | N/A | 375 | 5 | 4" | 18 | 54" | U1 | 174 | 57 | 36 | 32 | 57 | N/A | Technologies |
| GB120 | BuzzCarryOn (4-wheel) | 38″ | 19.5" | ,,9 | 7". | A/N | N/A | 300 | 3.6 | 4″ | 18" | 48.75" | 15 AH | 65.5 | 47.5 | A/A | 12 ' | 47.5 | N/A | reserves the |
| GL111 | LiteRider (3-wheel) | 41.5" | 22" | 6 | 6 | A/N | A/N | 300 | 2 | 3.75" | 12 | 39" | 22 AH | 125 | 44 | 28 | 21 | 44 | N/A | changes to |
| GL141 | LiteRider (4-wheel) | 43.25" | 22" | 6 | 6 | A/N | A/N | 300 | 2 | 3.75" | 12.5 | 48″ | 22 AH | 133 | 52 | 28 | 21 | 52 | N/A | - |
| GC240 | Companion (3-wheel) | 42.25" | 23.5" | 6 | 10.75" | A/N | A/N | 350 | 5.3 | 3.75" | 19.9 | 37" | LO | 163 | 45 | 48 | 26 | 48 | Z Y | literature at any time. |
| GC340 | Companion (3-wheel) | 45.5" | 23.5" | 9", | 10.75" | A/N | N/A | 400 | 5.3 | 4.5" | 20.9 | 41" | U1 | 176 | 56 | 48 | 26 | 26 | N/A | |
| GC440 | Companion (4-wheel) | 47.5" | 23.5" | 10.75" | 10.75" | A/N | N/A | 400 | 5.3 | 4.5" | 18.9 | 56.5" | LO | 194 | 74 | 48 | 26 | 74 | A/N | |
| GA541 | Avenger | 57.5" | 24.5" | 13″ | 13″ | N/A | A/N | 200 | 7 | 4″ | 182 | | NF22 | 265 | 89 | 89 | 55 | 89 | N/A | |
| GR575 | Patriot | 22,, | 28″ | 13″ | 13″ | A/N | A/N | 400 | 10 | 6.75" | 16 | 76.5″ | 75 AH | 302 | A/A | A/N | 44 | 152 | 152 | |
| GP162 | LiteRider Envy | 36″ | 22.5" | N/A | 6 | A/N | ,,9 | 300 | 3.5 | 2.5" | 15.5 | 28.5" | 22 AH | 123 | 37 | 36 | 23 | 37 | A/N | |
| GP208 | Alanté Sport | 41.5″ | 25" | 6 | A/N | A/N | ,,9 | 300 | 4.3 | 2.25" | 152 | 28″ | U | 146.5 | A/A | A/N | 37 | 99 | 99 | |
| GP605 | Compass Sport | 39″ | 24" | A/N | N/A | 10″ | ,,9 | 300 | 4 | 3.25" | 24 | 19.5″ | U | 185 | A/A | A/A | 46 | 92 | 92 | |
| GP620 | Compass HD | 40″ | 25" | N/A | N/A | 10″ | ,,9 | 450 | 4 | 3.5" | 122 | 20″ | NF22 | 226 | N/A | A/A | 21 | 101 | 101 | |
| 1. Battery range | Battery range at 200 lbs and will vary due to rider weight, drive surface, terrain and battery type. | sight, drive sur | rface, terrain a | and battery | tvne. | | | | Bra | kes: All Golde | n Technologie | s scooters (| ome standar | rd with Dvn | Brakes: All Golden Technologies scooters come standard with Dynamic/Electromechanical braking systems. | echanical b | rakina sys | tems. | | |

¹. Battery range at 200 lbs., and will vary due to rider weight, drive surface, terrain and battery type.
². Battery range at maximum weight capacity, and will vary due to rider weight, drive surface, terrain and battery type.

Brakes: All Golden Technologies scooters come standard with Dynamic/Electromechanical braking systems. Rear wheel drive: All Golden Technologies scooters come standard with a sealed transaxle, 24 volt motor.

Choose from a Complete Line of Lifestyle Solution Products by Golden



SCOOTERS

- BuzzAround Series
- Lite Rider Series
- Companion Series
- Heavy Duty Series



POWER WHEELCHAIRS

- Compass Sport
- Compass HD
- LiteRider Envy
- Alanté Sport



POWER LIFT RECLINERS

- Value Series
- Signature Series
- Comforter Series
- Comforter Wide Series
- MaxiComforter Series
- PATENTED Twilight Technology Positioning Features!

Visit Your Local Authorized Golden Dealer.

